

New to the collection...

EXECUTIVE

Contents



ERGO PA



MESH PAGE 15



TASK AND OPERATOR PAGE 19 CONFERENCE AND MEETING PAGE 29



CONFERENCE AND MEETING PAGE 33 CAFE AND BREAKOUT PAGE 41



FLEXI RIVA MESH

EXECUTIVE COLLECTION	4
HEAVY DUTY AND 24 HOUR USE	8
POSTURE	10
ERGONOMIC SEATING	12
MESH COLLECTION	14
TASK AND OPERATOR	18
LABORATORY SEATING	23
CONFERENCE AND MEETING	24
BEAM SEATING	34
CAFE AND BREAKOUT	38
RECEPTION	42
CLASSIC RECEPTION	46
TABLES	49



EXECUTIVE COLLECTION

A premium collection of seating designed to bring style and sophistication to the boardroom, conference room or executive office.

ARIA 'A' Executive and boardroom seating with ribbed stitch detail.



VERONA Beautifully designed mesh meeting & managers seating for sleek looks and simple function.



SWING Soft mesh meeting chairs to create contemporary appeal to any meeting or boardroom setting.



ARIA 'C' Executive and boardroom seating with soft pads.







VALENTINO



VIRTU0




MIDAS









HEAVY DUTY AND 24 HOUR USE

A durable collection of heavy-duty chairs, designed for more demanding applications whilst still featuring all the necessary ergonomic features and adjustments.






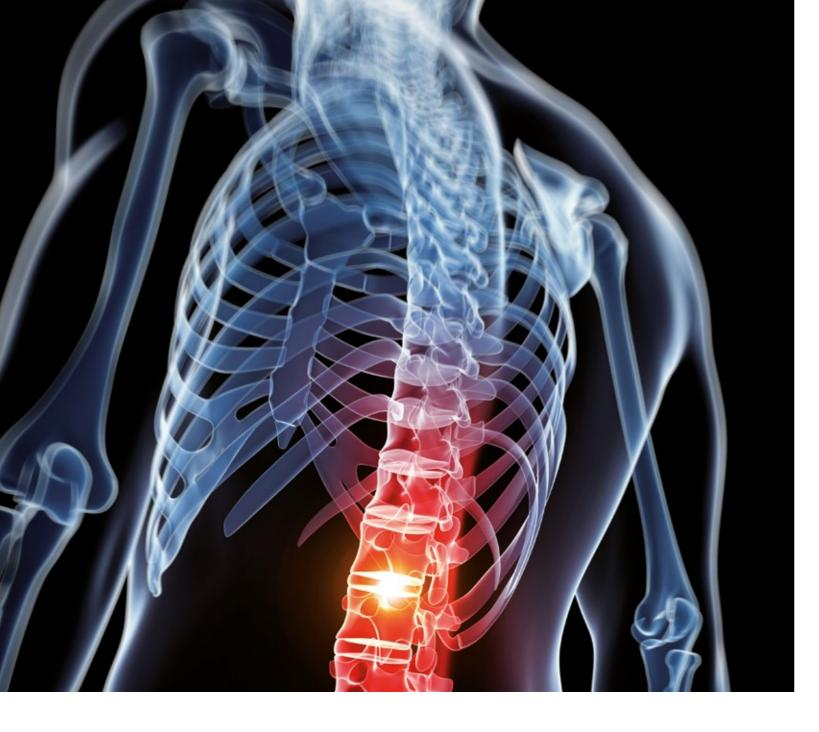





PERFORMANCE POSTURE Multi-function mechanism, seat slide and tilt, inflatable lumbar and height adjustable backrest.




 $oldsymbol{8}$



ERGO DYNAMIC Synchro mechanism, seat slide, independent tilt, inflatable lumbar, 5D armrests and height adjustable backrest.



APEX POSTURE Synchro mechanism, seat slide, independent tilt, inflatable lumbar, 4D armrests and height adjustable back.



POSTURE PLUS Memory foam seat, inflatable lumbar, seat slide and tilt with height adjustable backrest.



POSTURE SEATING



Rigorous study and testing was undertaken at the AHRU in Preston, with the aim of looking at the effects of certain ergonomic posture chairs in this range on peak seating pressure and spinal alignment, against a standard office chair.

The biomechanical data was collected and these Ergo Design® products were found to perform by the scientists at the AHRU. Specifically, spinal alignment is improved through the pelvic tilt, as well as reducing peak seating pressure.



A range that provides clients with a tailor-made ergonomic seating solution:

Choose from 1 of 5 ergonomic backrests:

E1 STANDARD E2 LARGE

E3 EXTRA LARGE

EMesh MESH WITH LUMBAR SUPPORT

Choose from 1 of 3 seat sizes:

- STANDARD MEMORY FOAM (S)
- LARGE MEMORY FOAM (L)
- EXTRA LARGE SCULPTURED FOAM (XL)

E1 Posture chair with standard backrest, multi-function mechanism, memory foam seat and integral seat slide.



E2 Posture chair with large backrest, multi-function mechanism, memory foam seat and integral seat slide.



E3 Posture chair with extra large backrest, multi-function mechanism, memory foam seat and integral seat slide.



E4 Posture chair with extra large sculptured back, multi-function mechanism, memory foam seat and integral seatslide.



EMesh Posture chair with adjustable lumbar support, multi-function mechanism, memory foam seat and integral seatslide.





MESH COLLECTION

An comprehensive mix of task chairs with a contemporary edge.

Mesh detailing provides a compelling facet to this collection of seating options.

HYBRID Heavy-duty mesh chair with multi-function mechanism, seat slide and tilt.



POSE Distinctive back design with adjustable lumbar support, seat slide and self-tensioning mechanism.



POSE (10SS) AAS

MOTION Broad mesh back design with adjustable lumbar support, seat slide and self-tensioning mechanism.



MOTION (10SS) AAS

MENTOR MESH Sculptured mesh back chair with ratchet back height adjustment, seat slide and self-tensioning mechanism.



AEON MESH Awe-inspiring task and side chair offering, available in a contemporary black or white mesh finish.



SKY MESH An extremely comfortable mesh chair offering a stylish backrest, angled square seat and a choice of mechanisms.



LINX A generously proportioned mesh chair with a choice of two mechanisms and optional headrest.



YARROW MESH Operator seating with soft mesh back and a choice of mechanisms and armrests.



GAMMA MESH Operator seating with slimline mesh back and a choice of mechanisms and armrests.



SKETCH MESH Superior value operator seating with striking mesh back and a choice of mechanisms.






TASK AND OPERATOR

A comprehensive collection of functional seating solutions suitable for all office applications. The chairs are equipped with a host of features to meet individual users requirements.

TEMPO Substantial task chair with synchronised body balance mechanisim, seat-slide & ratchet back height adjustment.



QUATTRO PLUS Attractive, durable task chair with slimline upholstery available with a choice of mechanisms.



TWIST A combination of sharp design and upholstery with a choice of mechanisms and armrests.



VEGA Modern task chair with tailored upholstery and stitch detail with a choice of mechanisms.



ICON PLUS - IP38 Large seat and extra high backrest with a choice of mechanisms and armrests.



ICON PLUS - IP37 High back task chair with a choice of mechanisms and armrests.



ICON PLUS - IP36 High back task chair with a choice of mechanisms and armrests.



NOVA POSTURE Large seat with a supportive and contoured backrest and optional inflatable lumbar support.




SUPERNOVA Large seat with contoured backrest, multifunction mechanism, seat slide and inflatable lumbar support.



ECO POSTURE A robust task chair providing many features to sustain a healthy posture.



PRETORIAN Popular task chair with inflatable lumbar in standard size or with optional larger seat and backrest.



SPRITE Sculptured backrest with the options of inflatable lumbar, mechanisms and alternative armrests.




ECO POSTURE (MEMORY FOAM) A robust task chair with the added benefit of memory seat foam as standard.



YARROW Dependable operator chairs with a selection of armrest and base options. Tested to BS 5459



LABORATORY A range of easy maintenance polyurethane lab chairs available with draughtsman kits.





OPTERGO Mesh back boardroom and meeting chairs with sleek curvature in black or chrome frames.





AEON MESH Contemporary boardroom and meeting chairs in black or chrome frames.

CONFERENCE AND MEETING

The epitome of multi-purpose seating solutions, including linking and stacking chairs, with an endless list of applications in the modern work space.



ETERNITY Sleek boardroom and meeting chairs with two base options.



TWIST Fully upholstered boardroom and meeting chairs in a contemporary design.




AGILITY Fully upholstered boardroom and meeting chairs with a selection of frame options.



TRAIL Sleek boardroom and meeting chairs with a variety of base options and anti-rock back legs.



SWEEP MESH Contoured seat and back combined with a contemporary chrome frame design.



SEQUEL Stackable conference & meeting chairs - ideal for educational use with anti-rock back legs.






MATRIX Elegant stackable meeting and conference chairs with floating back design, available with chrome or black frame.



MATRIX MESH Elegant stackable meeting and conference chairs with mesh back detail, available with chrome or black frame.



ORA Elegant stackable meeting & conference chairs with larger mesh back rests for extra comfort.



ORA + Sharper looks are created with stitched seat detail and contrasting black side panels.



MATRIX CASTORS Chrome frame castor chairs available with mesh or fabric backrests.



29



VERSA



VERSA






ECLAT MESH An affordable mesh side chair with black or chrome four legged frame, swivel base and optional armrests.



ECLAT Affordable multi-purpose stacking chairs available with swivel base or four legged frame.









Minimalist design meets maximum flexibility. An integral linking device on the frame helps create safer, structured lay-outs for larger seating areas. The integral stacking peg allows 20 chairs vertically stacked with a gap between chairs to avoid scratching frames or damaging seat upholstery.

Stocked in black with black frames & other colours available to order. Enhance comfort with a seat pad or seat & back pad for longer periods of sitting.



FLEXI BF (SBP)



MATRIX BEAM Multi-position beam units with integral armrests and upholstered seats and backrests.



MATRIX MESH BEAM Multi-position beam units with integral armrests, upholstered seats and mesh backrests.



BEAM SEATING

A perfect accompaniment to public areas, receptions and waiting rooms. Specify with 2, 3 or 4 seats and choose from various legs, optional armrests, tables and even USB ports! Seat options include fully upholstered, mesh and full polypropylene finish.







BEAM JL(4)PL

BEAM JL(2)PL + BST

ECLAT BEAM Multi-position beam units with fully upholstered seats.



ECLAT BEAM Multi-position beam units with upholstered seats and perforated polymer backrests.










CAFE AND BREAKOUT

A stylish collection of inventive and classic seating options to enhance any contemporary breakout or reception area.

RIVA Stackable chrome skid frame chair available in a vibrant range of colour options.



PHILLIPO Generously proportioned armchairs with contemporary design.




BOLT Classic looking stacking chairs with a mimimalist look, ideal for cafe & breakout areas.



AXIS Sleek, curved breakout seating available in two polypropylene shells with a variety of leg options.





RIVA MESH Stunning & practical, Riva Mesh is a high density stacking chair ideal for breakout, conference or meeting spaces.







RECEPTION

A stylish collection of inventive seating options to enhance any contemporary breakout or reception area.

NEXUS A conventional low-level modular seating system ideal for reception and breakout areas.



TUB 100 AND TUB 200 Traditional single or two seater tub chairs with complementary upholstered table.






BLOOM Incredibly generous seating proportions meets curvaceous design and enviable comfort levels.



EARLSWOOD Classic wooden stacking and reception chairs.







CUBE Classic design and chrome detailing creates a stylish look in single, two & three seaters.



CLASSIC Timeless design, curved chrome legs and simple square buttoned cushions provide stunning looks.



Classically inspired and featuring timeless designs, this range of single chairs and sofas combine to add a touch of sophistication and opulence to any modern office environment.



TABLES











GL10197

GL10667





GLBR

GLC4570



GLC7170

GLBS



An unrivalled range of high quality seating solutions dedicated to improving your working environment.

Why choose us?

Continuity. The result of 20 years of organic growth. We are an asset strong business with no reliance on external funding. This allows a long term development programme in line with changing market demands and provides clients with on-going reassurance of continuity.

Corporate Social Responsibility is naturally embedded in to the PSI ethos. We ensure equal opportunities, make charitable donations, support local employment, advocate employee training and have partner relationships with key customers and suppliers which drive our ongoing product development and productivity.

Service levels are achieved with quick reaction manufacturing times and efficient national delivery coverage. This enables us to maintain a high level of service from point of order to delivery of goods. Our experienced and accessible internal and field based sales team are on hand to advise and help our customers through the specifying and ordering process.

Environmental issues constitute an increasingly significant part of our business. At the point of design, the use of any components, solvents or sealants with environmentally unfriendly properties or by-products are minimised or eliminated. We also regularly review our waste management, packaging, transport management and energy consumption to both reduce negative impacts on the environment and maintain operational efficiencies.

We pride ourselves on reducing costs for our clients so that they can offer an enhanced working environment, improve brand identity and increase staff productivity and morale.

PSI are proud to state that we are certified to **ISO 9001: 2008** quality management standard. As a result, current and prospective customers can feel confident they are dealing with a professional organisation who provide a consistent level of high quality products and customer service.



Certificate Number 12877 ISO 9001





Parkside Mill, Walter Street, Blackburn, Lancashire BB1 1TL

Telephone: **01254 673 400**

Email: sales@psiseating.co.uk www.psiseating.co.uk







